

Envision, Enlighten, and Explore



www.mindrayanimal.com service@mindrayanimal.com







### **Vetus E7**

Hand-Carried Veterinary Ultrasound System

# Envision, Enlighten, and Explore





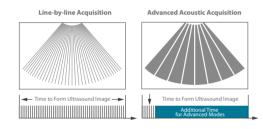
### Thin, light, powerful

With a weight and thickness of just 6.6 lbs and 1.7 in, respectively, the Vetus E7 System's main unit is one of the lightest and thinnest laptop ultrasound machines in the industry. In addition, this compact, durable, and powerful System houses advanced hardware built to maximize performance in all applications.

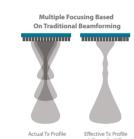


## **ZONE Sonography® Technology+**

The Vetus E7 Ultrasound System is the first-ever laptop-based system to be powered by ZST<sup>+</sup>, providing mobility and reliability in an extraordinarily compact design.



Zone Sonography®



Dynamic Pixel Focusing Base
On ZONE Sonography\*

**Dynamic Pixel Focusing:** 

# **Ideal System for Your Veterinary Practice**



#### Innovative design

- Intuitive touch interface
- Seamless design control panel
- Sealed touchpad

### **Sturdy construction**

- Prevent residue buildup
- Resist corrosion from harsh cleaning agents
- Highest standard of material selection

### Magnetic power socket

- Easy connection
- Prevents cable strain



#### **U-Bank**

• U-bank battery companion supports up to eight hours of continuous scanning

### Specialized transducer holder

• Enables easy application of sterile cover



#### Innovative storage

- Three storage baskets
- Interchangeable design



Flexible height adjustment for optimal scanning





Liver and gallbladder of canine



Adrenal gland of canine



Spleen of canine



Cardiac blood flow of canine



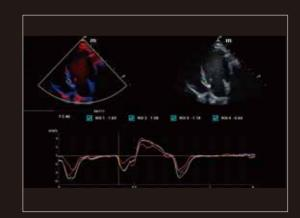
Portal Vein of canine



Renal blood flow of canine



Spleen blood flow of canine



TDIQA of canine

